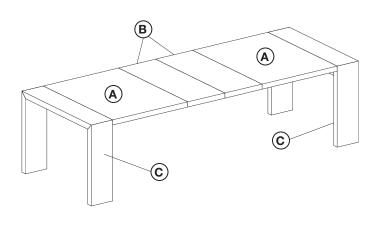
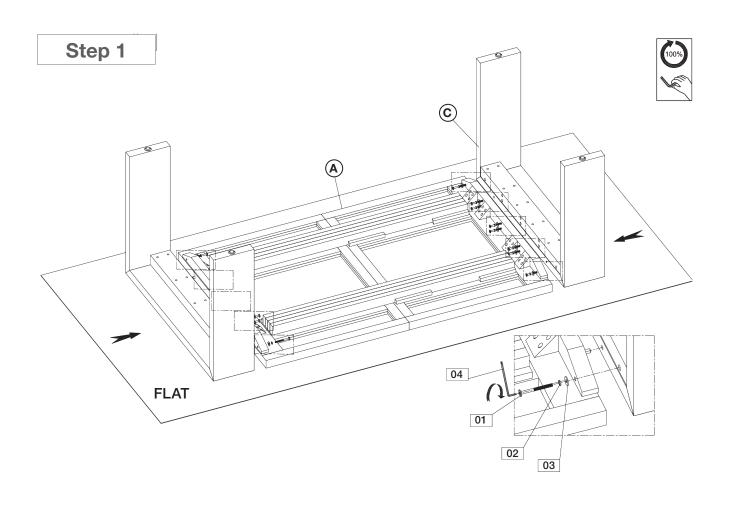
ASSEMBLY INSTRUCTIONS | TROPEA EXTENSION DINING TABLE

PARTS CHECKLIST			
А	Table Top (1pc)		
В	Extension Leaf (2pcs)		
С	Leg Frame (2pcs)		
HARDWARE CHECKLIST			

	01	0===10000000	Bolt (16pcs)
	02	Ø	Spring Washer (16pcs)
	03	0	Flat Washer (16pcs)
	04		Allen Key (1pc)

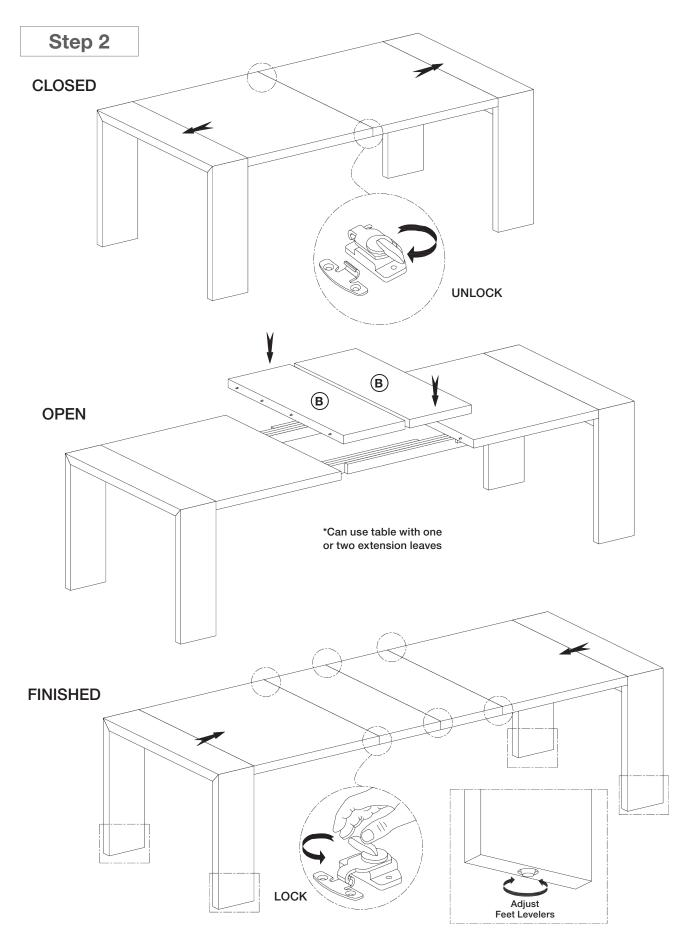


Please do not begin assembly or discard any packaging until you have checked that all the parts and hardware are present. Follow instructions closely as deviation from them may void your warranty and present a possible safety risk. It is recommended that assembly is done on a soft surface to avoid any damage. Periodically check and re-tighten any fasteners. Wipe down all surfaces weekly with a clean cloth. Do not clean any surfaces with harsh abrasives or chemicals.



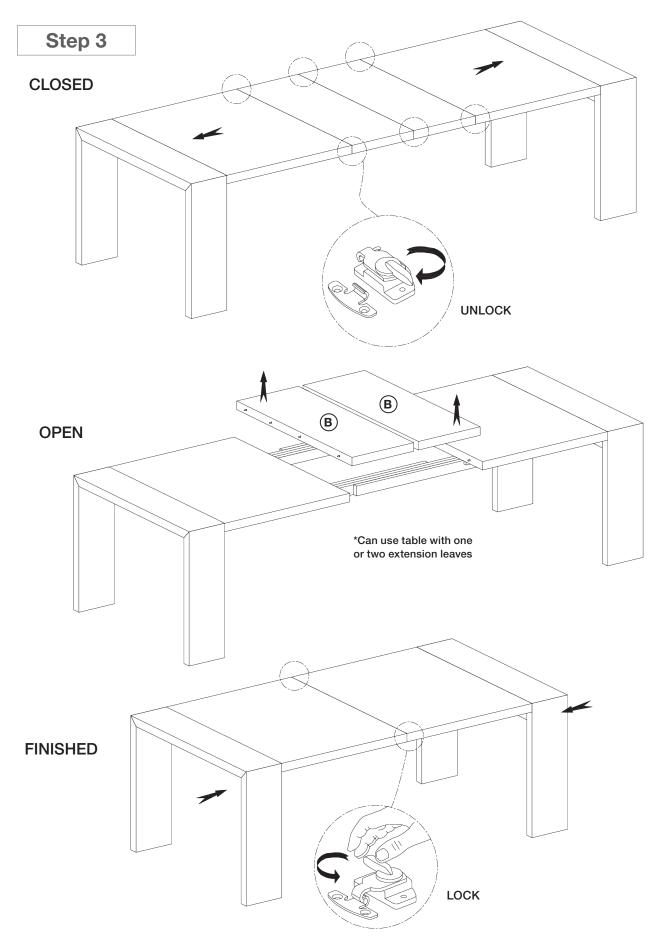
ESSENTIALS FOR LIVING®

ASSEMBLY INSTRUCTIONS | TROPEA EXTENSION DINING TABLE



ESSENTIALS FOR LIVING®

ASSEMBLY INSTRUCTIONS | TROPEA EXTENSION DINING TABLE



ESSENTIALS FOR LIVING®