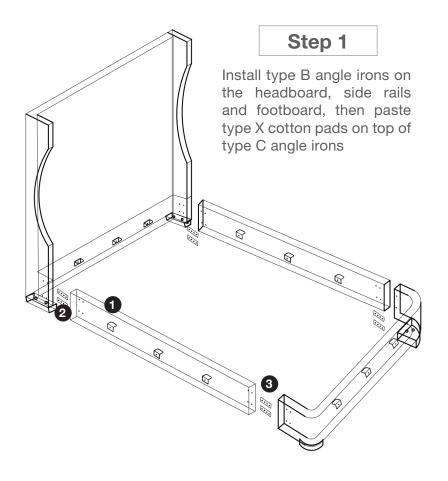
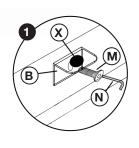
## ASSEMBLY INSTRUCTIONS | BALBOA UPHOLSTERED BED



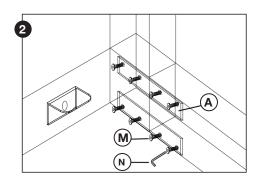
PARTS CHECKLIST		
Α	00 00	Straight Irons (8 pcs)
В		Angle Irons (12 pcs)
М	<b>9</b>	Bolts 30*8mm (44 pcs)
Ν		Allen Key (1 pc)
Х	•	Black Cotton Pad (12 pcs)
Υ		Stand - 22cm Height (2 pcs)

**NOTE**: The type M bolts are not in the hardware kit. They are already pre-installed.



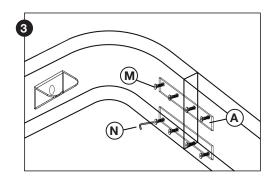
## Step 2

Use type A straight irons to connect the headboard and side rails



## Step 3

Use type A angle irons to connect the side rails and footboard



## Step 4

Install the type Y stand to the middle of the slat. Type Y stand can be adjusted further as needed.

